CS 111: Introduction to Computer Science

Fall 2022 Semester

Professors: Nancy Fulda and Brett Decker

MIDTERM 2 REVIEW

Student Name: _____

Student ID#: _____

1. (7 points) StackingTurtles

class Turtle:

Look at the following class definition and answer the questions below.

```
def __init__(self, name, below=None, above=None):
    self.name = name
    self.below = below
    if below:
        self.below.above = self
    self.above = above
    ____(a)____:
    ___(b)______
```

```
def climb down(self):
```

'''Cause this turtle to climb down from its current stack of turtles. The turtles above this turtle stay in place, and a new stack of turtles is made, where this turtle is the bottom turtle. If this turtle is already the bottom turtle, this function does nothing.

if self.below:
 self.below.above = None
self.below = None

```
def climb up(self, other):
```

'''Cause this turtle to climb up the stack of turtles containing the other turtle, making one stack from two stacks, or two different stacks from two existing stacks. (self and other should not be in the same stack of turtles). The turtles above this turtle stay in place, and this turtle becomes the first turtle on top of the other stack.

```
if self.below:
    self.below.above = None
next = other
while _(c)_:
    next = next.above
self.below = next
next.above = self
```


```
def stack height(self):
```

...

'''Return the height of the stack that includes this turtle (the number of turtles in the stack).

```
1.1.1
    height = 1
    next = self
    while next.below:
       height += 1
        next = next.below
    next = self
    while next.above:
       height += 1
       _(d)_
    return height
def __repr__(self):
    prev = '' if not self.behind else f', below={self.below}'
    nxt = '' if not self.in front else f', above={self.in above}'
    return f'Turtle(\'{self.name}\'{prev}{nxt})'
def str (self):
    return self.name
```

(a) (1 pt) What line of code could go in blank (a)?



(b) (1 pt) What line of code could go in blank (b)?

self.above.below = self

(c) (1 pt) What line of code could go in blank (c)?

next.above

(d) (1 pt) What line of code could go in blank (d)?

next = next.above

Now, consider objects being created and displayed as follows:

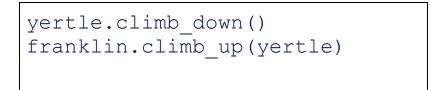
```
>>> bowser = Turtle('Bowser')
>>> franklin = Turtle('Franklin',below=bowser)
>>> michelangelo = Turtle('Michelangelo',below=franklin)
>>> yertle = Turtle('Yertle',below=michelangelo)
>>> yertle
Turtle('Yertle',below=Michelangelo)
>>> michelangelo
Turtle('Michelangelo',below=Franklin,above=Yertle)
>>> franklin
Turtle('Franklin',below=Bowser,above=Michelangelo)
>>> Bowser
Frog('Bowser',above=Franklin)
```

Here is the current state of our stack of turtles:

Yertle Michelangelo Franklin Bowser

Bowser

(e) (2 pts) What two lines of code (use the existing functions) would modify the stack of turtles so that it matched the two stacks below?



Michelangelo Franklin Yertle

(f) (1 pt) Now, after executing the lines below (from the state immediately above), how will the turtles be stacked? Use the letters B, F, M and Y to represent the stacked turtles.

```
>>> michelangelo.climb_up(bowser) Y
>>> yertle.climb_up(bowser) M
>>> franklin.climb_down() B F
```

3. (7 points) Infinite Generator for Fibonacci Numbers

Definition. An *infinite* iterator, t, is one for which next(t) can be called any number of times and always returns a value.

Implement fibonacci_numbers, a generator function that creates an infinite iterator for fibonacci numbers.

```
def fibonacci numbers():
    """Infinite Generator for fibonacci numbers starting at 0.
    >>> fibs = fibonacci numbers()
    >>> next(primes)
    0
    >>> next(primes) # Second call
    1
    >>> next(primes) # Third call
    1
    >>> next(primes) # Fourth call
    2
    >>> next(primes) # Fifth call
    3
    .....
    next = 0
    after = 1
    while(<u>(a)</u>):
        yield (b)
        temp = next + after
        next = (c)
        after = <u>(d)</u>
```

(a) (2 pts) What line of code could go in blank a)?

```
True
```

(b) (2 pts) What line of code could go in blank b)?

next

(c) (2 pts) What line of code could go in blank c)?

after

(d) (2 pts) What line of code could go in blank d)?

temp

- (e) (1 pt) Does an *infinite* iterator ever throw a StopIteration exception?
 - □ Yes
 - ✓ -No

4. (8 points) Generators for Recursive Objects: Link and Tree

(This practice problem only includes trees. Try thinking about how you might print the labels in a list in order from the beginning of the list? From the end of the list?)

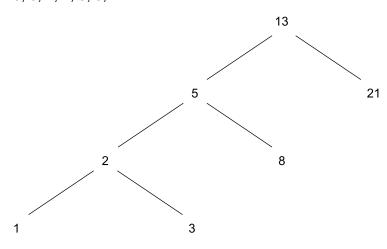
A *Binary Tree* is a tree data structure where each Tree node only has two branches, which are called *left* and *right*. Each Tree node's **left** branch contains zero or more Tree nodes. Each Tree node's **right** branch contains zero or more Tree nodes.

The code below defines a class called BinaryTree that is a recursive object and has a left and right branch.

```
class BinaryTree:
    """A binary tree."""
    empty = ()
    def __init__ (self, label, left=empty, right=empty):
        self.label = label
        self.left = left
        self.right = right
    def is leaf(self):
        .....
        >>> t = BinaryTree(1)
        >>> t.is leaf()
        True
        >>> t = BinaryTree(5, BinaryTree(3), BinaryTree(7))
        >>> t.is leaf()
        False
        .....
        return not self.left and not self.right
```

We want to create a generator for a BinaryTree to return the labels of the tree in a specific order, called preorder (you did something similar for our regular Tree objects in HW05). A preorder traversal first visits the node itself, then the left and right nodes in order.

For the tree below, it would visit in this order: 13, 5, 2, 1, 3, 8, 21



Given these three code snippets:

1. if t.left:

```
yield from preorder(t.left)
```

- 2. yield t.label
- 3. if t.right: yield from preorder(t.right)

```
def preorder(t):
    """Yield the entries in this tree in the order that they
    would be visited by a preorder traversal (see problem description).
    "*** YOUR CODE HERE ***"
    __(A)__
    __(B)__
    __(C)__
```

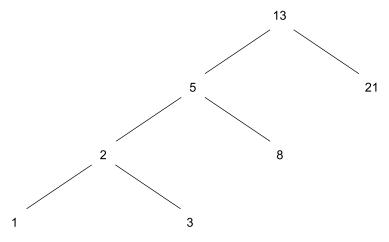
Which snippet would go in (A)? 2

Which snippet would go in (B)? 1

Which snippet would go in (C)? 3

A postorder traversal for a BinaryTree would return the labels of the tree in a different order. A postorder traversal first visits the left and right nodes in order, then the node itself.

For the tree below, it would visit in this order: 1, 3, 2, 8, 5, 21,13



Given these three code snippets:

```
4. if t.left:
    yield from postorder(t.left)
5. yield t.label
6. if t.right:
    yield from postorder(t.right)
```

def preorder(t): """Yield the entries in this tree in the order that they would be visited by a preorder traversal (see problem description). "*** YOUR CODE HERE ***"

__(A)___ __(B)___

_(C)__

Which snippet would go in (A)? 4

Which snippet would go in (B)? 6

Which snippet would go in (C)? 5

There are lots of other ways to order a tree. See <u>Tree traversal - Wikipedia</u> for more information.

6. (8 points) Classes/Objects - Fill-in-the-blank and WWPD

Consider the following class definitions:

```
class Bookshelf:
   def init (self, capacity, books=[]):
       self.capacity = capacity
       self.books = []
       for book in books:
           self.addBook(book)
   def addBook(self, book):
       if len(self.books) == capacity:
           print(f'Bookshelf is full. Could not add \'{book.title}\'.')
           return
       if (a) :
           self.books.append(book)
   def add (self, other):
       if isinstance(other, Bookshelf):
           return [self, other]
       elif isinstance(other, Book):
           shelf2 = Bookshelf(self.capacity, list(self.books))
           shelf2.addBook(other)
           return shelf2
   def str (self): # this gets called by print() and str()
       book string = ', '.join([str(a) for a in self.books])
       space = self.capacity - len(books)
       return f'Books: {book string}; This shelf can fit {space} more books'
   def repr (self): # this gets called by repr() or when the object is displayed
within an iterable/collection
       book string = ','.join([repr(a) for a in self.books])
       return f'Bookshelf({self.capacity},[{book string}])'
class Book:
   def (b) :
       self.title, self.author = title, author
   def (c) :
       return f'Book(\'{self.title}\', \'{self.author}\')'
```

def _____:
 return self.title + ', written by ' + self.author

Indicate what should appear in blanks (a) - (d) above:

(b) (2 pts) Which of the following should appear in blank (b)

```
    __init__(self, title, author)
    __add__(self, other)
    __repr__(self)
    __act__(self)
    __str__(self)
```

(c) (1 pt) Which of the following should appear in blank (c)

```
    __init__(self, author, title)
    __add__(self, other)
    __<u>repr__(self)</u>
    __act__(self)
    __str__(self)
```

(d) (1 pt) Which of the following should appear in blank (d)

```
init__(self, author, title)
__add__(self, other)
__repr__(self)
__act__(self)
```

Given the code below, what would Python display for each of the following?

```
fiction_shelf = Bookshelf(10)
nonfiction_shelf = Bookshelf(1)
frankenstein = Book('Frankenstein','Mary Shelley')
coraline = Book('Coraline','Neil Gaiman')
print(frankenstein) (e)
adams = Book('John Adams','David McCullough')
hamilton = Book('Alexander Hamilton','Ron Chernow')
nonfiction_shelf.addBook(adams)
nonfiction_shelf += hamilton (f)
fiction_shelf.addBook(frankenstein)
fiction_shelf += coraline
str(fiction_shelf) (g)
```

(e) (1 pt) Which of the following would be displayed by executing (e)

```
    Coraline
    Frankenstein
    Book('Frankenstein', 'Mary Shelley')
    'Frankenstein'
    'Frankenstein, written by Mary Shelley'
    (1 pt) Which of the following would be displayed by explanation
```

(f) (1 pt) Which of the following would be displayed by executing (f)

```
Nothing
```

Bookshelf is full. Could not add 'Alexander Hamilton'.

[Book('John Adams', 'David McCullough'), Book('Alexander Hamilton', 'Ron Chernow')]

- □ Alexander Hamilton, written by Ron Chernow
- [Bookshelf(1,'John Adams, Alexander Hamilton')]
- (g) (1 pt) What would be displayed by executing (g)

```
'Books: Frankenstein, written by Mary
Shelley, Coraline, written by Neil Gaiman;
This shelf can fit 8 more books'
```

7. (7 points) OOP Inheritance / Polymorphism: Programmers

Suppose we have software that simulates the effectiveness of programmers. Programmers have different amounts of experience and respond differently to stimuli. Each programmer has shaped properties, but there are many different types of programmers. This type of categorization and hierarchy lends itself to using inheritance and polymorphism with Object-Oriented Programming (OOP). Consider the following class Programmer.

```
class Programmer:
    def init (self, name, typing speed, experience):
        """Create a Programmer with the given NAME, TYPING SPEED, and EXPERIENCE.
        name -- A string; The name of the programmer.
        typing speed -- A number; How quickly this programmer can type (lines per
minute) when they understand the problem they are solving.
        experience -- A number; Number of years the programmer has been programming,
corresponds to the difficulty of problems they can immediately understand.
        .....
        self.name = name
        self.typing speed = typing speed
        self.experience = experience
    def str (self):
        return f"{self.name}: typing speed {self.typing speed}, and experience
{self.experience}"
    def action(self):
        """The action performed by the programmer.
        .....
```

Every Programmer has a name, typing_speed (how many lines can they add to the program in one action), and a number of years of experience. Let us consider two possible subclasses of Programmer: CS111Student and TA. Their implementations are on the next few pages.

```
class CS111Student(Programmer):
    recharge_speed = 10;

    def __init__(self, typing_speed, experience=1, ta):
        """The CS111Student has a default experience of 1.
        name -- A string; the student's name.
        typing_speed -- A number; the lines of code per action this student can write.
        experience -- A number; Total years of experience.
        """"
```

```
super(). init (name, typing speed, experience)
        self.ta = ta
        ta.add student(self)
        self.energy supply = 10
    def action(self, problem difficulty):
        """The action performed by the student.
        problem difficulty -- A number; the experience needed to immediately
understand the problem being worked on.
        .....
        if self.energy supply > 0:
            if (self.experience >= problem_difficulty):
                self.energy supply -= 1
                print(f"All right! {self.name} added {self.typing speed } lines of
code.")
            else:
                print("We need to ask a TA for help")
                ta.give help(self)
        else:
            print("We need to take a rest")
            self.energy supply += self.recharge speed
    def receive help(self, helper):
        """The action performed by the student when they receive help.
        helper -- A programmer; The programmer helping this programmer
        .....
        if helper.experience > self.experience:
            self.experience += 1
            print("Thanks for the help! I'll keep trying on this problem.")
        else:
            self.experience += .5
            helper.experience += .5
            print ("Two heads are better than one! Let's keep trying on this
problem.")
    def give help(self, other):
        if self.energy supply > 0:
            self.energy_supply -= 1
            other.receive help(self)
            print("Thanks for letting me help you!")
        else:
            print("Sorry, I need to take a rest first.")
```

```
self.energy supply += self.recharge speed
class TA(Programmer):
    recharge speed = 10;
    lines per project = 15;
    def init (self, name, typing speed, experience=3, students=[]):
        """The TA writes code to increase their experience, and gives help to all
           their students when they finish what they are working on.
        name -- A string; The TA's name.
        typing speed -- A number; How many lines this TA can type in one action.
        experience -- A number; The difficulty of problem this TA can work on without
            needing extra help.
        students -- A list of CS111Students; the students this TA is responsible for.
        .....
        super(). init (name, typing speed, experience)
        self.students = students
        self.lines left = self.lines per project
        self.energy supply = 10;
   def add student(self, student):
        self.students.append(student)
    def action(self, problem difficulty):
        """The action performed by the TA.
        .....
        if self.energy supply > 0:
            if (self.experience >= problem difficulty):
                self.energy supply -= 1
                self.lines left -= self.typing speed
                print(f"All right! {self.name} added {self.typing speed} lines of
code.")
            else:
                print("We need to do some reading")
                self.read textbook()
        else:
            print ("We need to take a rest")
            self.energy supply += self.recharge speed
```

```
if self.lines_left <= 0:
    print("Let's help some students!")
    self.lines_left = self.lines_per_project
for student in self.students:
    self.give_help(student)
def give_help(self, other):
    other.receive_help(self)
    print("Thanks for letting me help you!")
def read_textbook(self):
    self.experience += 0
```

Fill in the blanks for the following Python program:

```
john = CS111Student("John", 2)
amy = CS111Student("Amy", 2)]
ta = TA("Will", 15, students=[john,amy])
rumpelstiltskin = CS111Student("Rumpelstiltskin", 3, experience=.5)
ta.action((a))
ta.add student(rumpelstiltskin)
rumpelstiltskin.action(1)
ta.action(3)
rumpelstiltskin.action(1)
john.energy_supply = 0
(b)
 (c)
for student in ta.students:
    (d)
When the output is as follows:
We need to do some reading.
We need to ask a TA for help.
Thanks for the help! I'll keep trying on this problem.
```

```
Thanks for letting me help you!
Alright! Will added 15 lines of code!
Let's help some students.
Thanks for the help! I'll keep trying on this problem.
Thanks for letting me help you!
Thanks for letting me help you!
Thanks for the help! I'll keep trying on this problem.
Thanks for letting me help you!
Alright! Rumpelstiltskin added 3 lines of code!
We need to rest.
Alright! Amy added 2 lines of code!
John: typing speed 2 and experience 2
Amy: typing speed 2 and experience 2
Rumpelstiltskin: typing speed 3 and experience _(e)
```

(a) (1 pt) What must be true about the value in blank (a)?

It must be a number greater than 3

- (b) (1 pt) What line of code could go in blank (b)?
 - ✓ john.action(1)
 - amy.action(3)
 - \Box ta.action(7)
- (c) (1 pts) What line of code could go in blank (c)?
 - amy.action(3)
 - ✓ amy.action(1)
 - \Box ta.action(1)
- (d) (1 pts) What line of code could go in blank (d)?

print(student)

- (e) (1 pts) What value would be printed in space (e)?
 - .5
 - 1.5
 - ✓ 2.5

(Test continues on next page - last four questions!)

If we want to create a class SuperStudent that inherits from CS111Student, fill in the blank with the code below:

class SuperStudent((e)):

```
def __init__(self, typing_speed, experience=1, ta, study_group=[]):
    """The SuperStudent is just like a normal CS111Student, but has a study group
    that they help every action. (You can learn a lot by helping others!!
    """
    super().__init__(_(f)_, experience, ta);
    self.study_group = study_group

def action(self, problem_difficulty):
    super().action(problem_difficulty);
    for student in self.study_group:
    __(g)_.give help(_(h)_)
```

(f) (1 pt) What value could go in blank (e)?

CS111Student

(g) (0.5 pts) What value could go in blank (f)?

typing_speed

(h) (0.5 pts) What value could go in blank (g)?

self

(i) (0.5 pts) What value could go in blank (h)?

student

If all of these classes were in one file, programmers.py, give an import statement for the following code:

```
liam = CS111Student("Liam", 2)
michael = TA("Michael", 15, students=[liam])
```

(j) (1 pt) What line of code could go in blank (i)?

```
import programmers
```